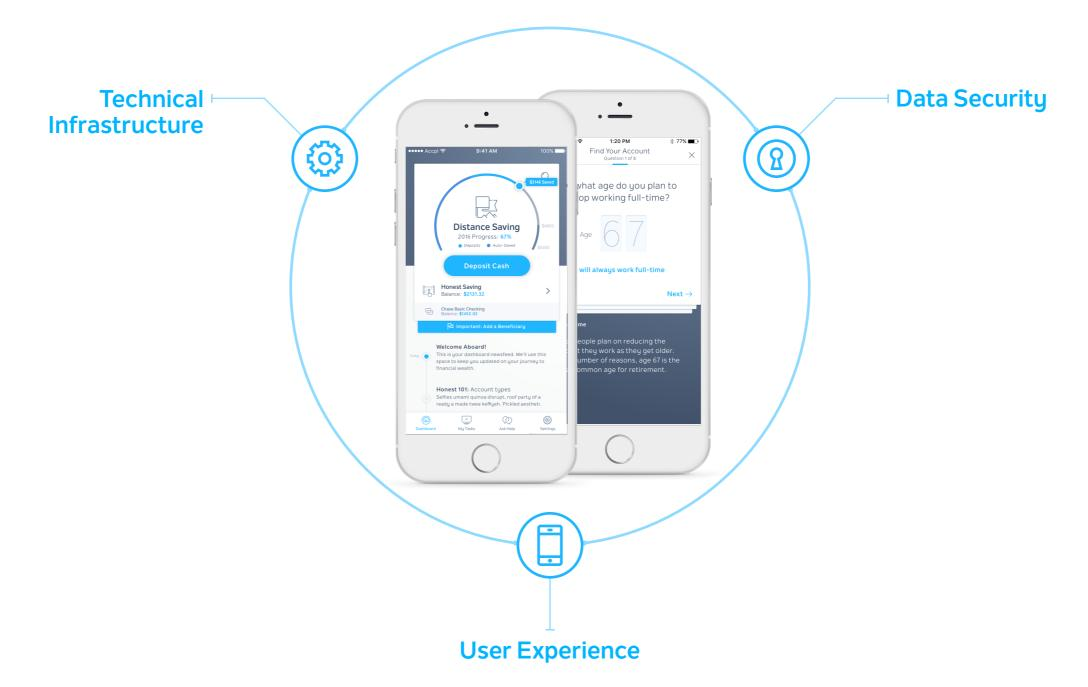


State of Illinois Secure Choice Program

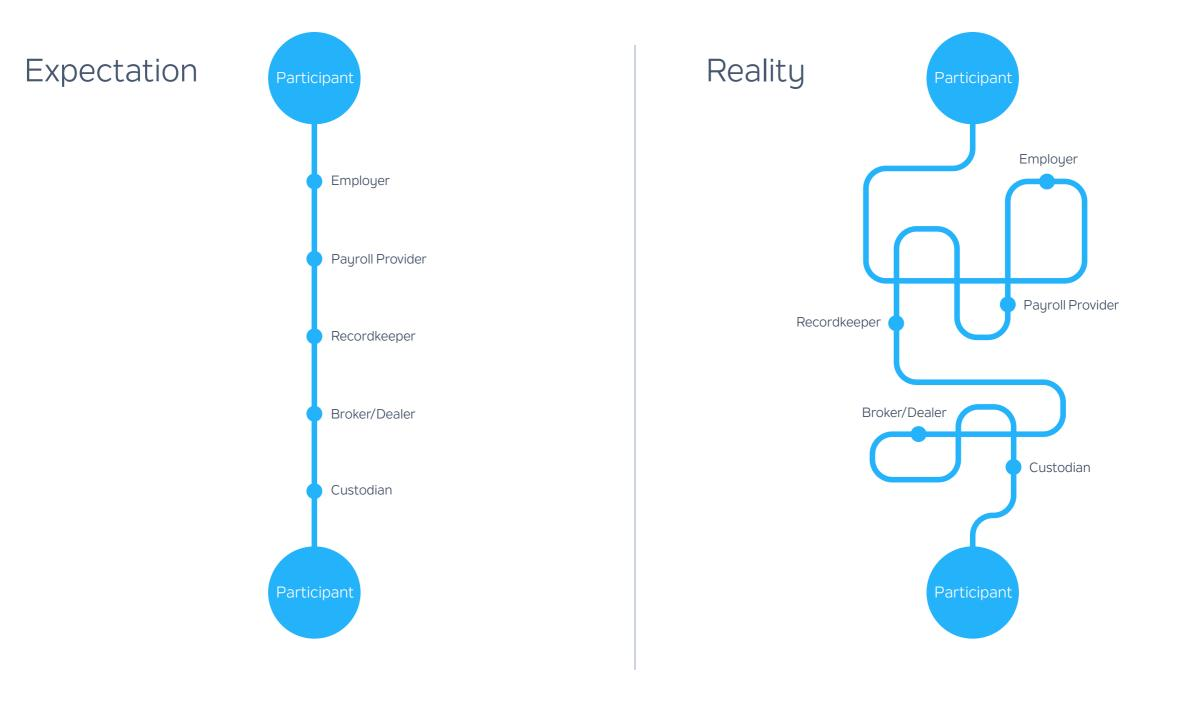
We do the work behind the scenes to make saving toward retirement simple, intuitive and effective.



Honest Dollar is not providing legal, tech or any other advice.

HonestDollar Goldman Sachs

Expectation vs. Reality



HonestDollar Goldman Sachs

Multiple Points of Contact

All Parties Reconcile Data

Employer	Payroll Provider	Recordkeeper	Broker/Dealer	Custodian
 Creates Employee data based on compensation and hiring strategy Passes data to Payroll Provider & Recordkeeper Responsible for reporting to State Agency in compliance with legislation 	 Collects participant income data from Employer Sends data to Recordkeeper & Accountant Reconciles data from Recordkeeper 	 Collects & reconciles data Instructs trades to Broker/Dealer Provides portal for plan sponsor & employee 	 Brokers trades Reconciles trade activity Sends trades to market/ fund company Reports trades to Self-Regulatory Organization SEC 	 Holds Plan Assets Cash Investments Issues Statements/ Confirms Reports Balances to Recordkeeper
	 Provides contribution data to Recordkeeper 		• FINRA • Etc.	



Deep dive into security incident data by industry.

Vulnerable Code Is Everywhere

VULNERABILITY CLASS BY LANGUAGE (PERCENTAGE)

	ASP	ColdFusion	.NET	Java	Perl	PHP
Cross-Site Scripting	49	46	35	57	67	56
Information Leakage	29	24	44	15	11	17
Content Spoofing	5	4	5	8	6	7
SQL Injection	8	11	6	1	3	6
Cross-Site Request Forgery	2	2	2	4	4	2
Insufficient Transport Layer Protect	0.8	1	0.9	1	0.3	4
Abuse of Functionality	0.3	0.6	0.3	0.9	0.5	0.2
HTTP Response Splitting	0.9	3	0.8	2	0.8	0.3
Predictable Resource Location	0.1	0.1	0.0	0.2	0.1	1
Brute Force	0.7	0.3	1	2	0.8	1
URL Redirector Abuse	0.7	0.4	0.5	1	1	0.9
Insufficient Authorization	0.2	0.3	0.5	0.9	1	0.2
Fingerprinting	0.3	0.1	0.5	0.6	0.3	0.1
Session Fixation	0.2	0.3	0.2	0.6	0.1	0.3
Directory Indexing	-	-	0.0	0.0	-	0.3

Source: WhiteHat Security Stats Report 2015

It Gets Fixed Slowly

REMEDIATION TIME ON AVERAGE

	ASP	ColdFusion	.NET	Java	Perl	PHP	Ruby
Cross-Site Scripting	220	220	238	235	265	111	233
Information Leakage	354	110	250	180	292	136	687
Content Spoofing	267	187	232	238	185	99	79
SQL Injection	206	211	142	118	66	75	-
Cross-Site Request Forgery	226	195	207	209	76	114	-
Insufficient Transport Layer Protect	94	95	83	64	97	111	-
Abuse of Functionality	321	283	243	233	174	171	-
HTTP Response Splitting	751	188	228	73	155	27	-
Predictable Resource Location	674	53*	328*	120	3*	73	2
Brute Force	247	239	174	183	344*	149	-
URL Redirector Abuse	189	104	148	113	115	141	_
Insufficient Authorization	182	21	198	99	89	143	-
Fingerprinting	144	202*	155	118	0*	63*	-
Session Fixation	240	119	255	143	-	117	-
Directory Indexing	-	-	0*	41*	-	119	-

*Limited Amount of data available

Source: WhiteHat Security Stats Report 2015

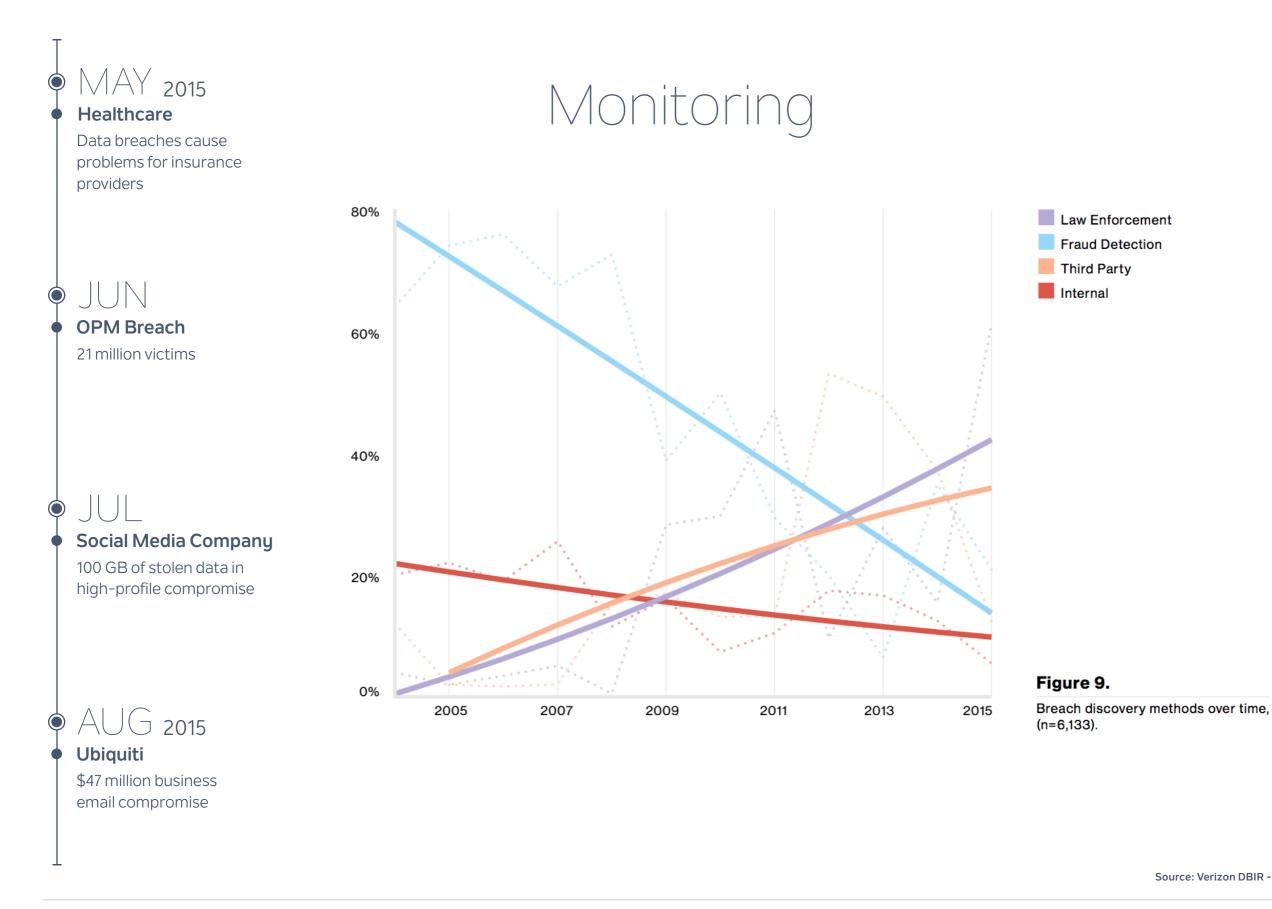
Security Incidents

Table 1.

Number of security incidents by victim industry and organization size, 2015 dataset.

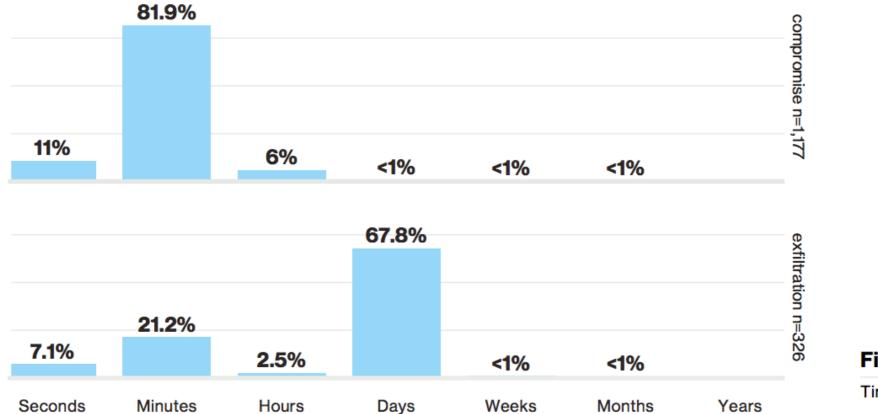
Industry	Total	Small	Large	Unknown
Accomodation (72)	362	140	79	143
Administrative (56)	44	6	3	35
Agriculture (11)	4	1	0	3
Construction (23)	9	0	4	5
Educational (61)	254	16	29	209
Entertainment (71)	2,707	18	1	2,688
Finance (52)	1,368	29	131	1,208
Healthcare (62)	166	21	25	120
Information (51)	1,028	18	38	972
Management (55)	1	0	1	0
Manufacturing (31-33)	171	7	61	103
Mining (21)	11	1	7	3
Other Services (81)	17	5	3	9
Professional (54)	916	24	9	883
Public (92)	47,237	6	46,973	258
Real Estate (53)	11	3	4	4
Retail (53)	159	102	20	37
Trade (42)	15	3	7	5
Transportation (48-49)	31	1	6	24
Utilities (22)	24	0	3	21
Unknown	9,453	113	1	9,339
Total	64,199	521	47,408	16,270

Source: Verizon DBIR - 2016



Source: Verizon DBIR - 2016

Continuous Integration





Time to compromise and exfiltration.

Source: Verizon DBIR - 2016

